Assessing the utility of structure in amorphous materials

Cite as: J. Chem. Phys. 150, 114502 (2019); doi: 10.1063/1.5064531 Submitted: 5 October 2018 · Accepted: 22 February 2019 ·







Published Online: 18 March 2019

Dan Wei,¹ Jie Yang,¹ Min-Qiang Jiang,¹ D Lan-Hong Dai,¹ Yun-Jiang Wang,¹ D Jeppe C. Dyre,² D Ian Douglass, and Peter Harrowell 0



AFFILIATIONS

- State Key Laboratory of Nonlinear Mechanics, Institute of Mechanics, Chinese Academy of Sciences, Beijing 100190, People's Republic of China and School of Engineering Science, University of Chinese Academy of Sciences, Beijing 101408, People's Republic of China
- ²Glass and Time, IMFUFA, Department of Science and Environment, Roskilde University, P.O. Box 260, DK-4000 Roskilde, Denmark
- School of Chemistry, University of Sydney, Sydney, NSW 2006, Australia

ABSTRACT

This paper presents a set of general strategies for the analysis of structure in amorphous materials and a general approach to assessing the utility of any selected structural description. Two measures of structure are defined, "diversity" and "utility," and applied to two model glass forming binary atomic alloys, Cu₅₀Zr₅₀ and a Lennard-Jones A₈₀B₂₀ mixture. We show that the change in diversity associated with selecting Voronoi structures with high localization or low energy, while real, is too weak to support claims that specific structures are the prime cause of these local physical properties. In addition, a new structure-free measure of incipient crystal-like organization in mixtures is introduced, suitable for cases where the stable crystal is a compound structure.

© 2019 Author(s). All article content, except where otherwise noted, is licensed under a Creative Commons Attribution (CC BY) license (http://creativecommons.org/licenses/by/4.0/). https://doi.org/10.1063/1.5064531

I. INTRODUCTION

The explanation of material properties and behavior in terms of the microscopic structure constitutes the modus operandi of the physical sciences—chemistry, physics, and materials science. It seems a natural expectation, therefore, that a science of amorphous materials should eventually be built on analogous structural explanations. While a considerable body of literature 1,2 records the effort to advance just this program, success has proven elusive. With their periodic repetition of a single unit cell, crystal structures require only a small amount of information to specify the total structure. This is not the case in amorphous solids, where any useful measure of structure (where "useful" refers to a measure that does not involve a complete specification of every particle position) must be seriously incomplete. It follows that each specific structural measure will unavoidably represent a choice regarding what information is retained and what is discarded. Some choices must be more useful

In this paper, we consider how one might assess the utility of a structural measure of an amorphous material. Any definition of amorphous structure requires that the researcher must make a choice of classification scheme. This choice is integral to the requirement that structure be intelligible. The choice of the local classification criteria is unrestricted. Along with Voronoi polyhedra, examples of local classification include common neighbours, coordination geometries of nearest neighbours (roughly, the dual of the Voronoi representation),⁴ clusters (e.g., poly-tetrahedrality),⁵ local ring lengths,⁶ and degree of local centro-symmetry.⁷ The question we address in this paper is: how useful is a given structural representation given the arbitrary choice that is made regarding how local structure is classified? Many of the papers reporting on the structure of an amorphous material assume that structure, however defined, is useful by default. The object of this study is to establish how this assumption can be put to a meaningful test. The outcome of such an assessment will depend on the choice of structural measurecommon neighbour analysis, order parameter clusters, tetrahedrality, etc. The aim of this paper is not to provide a comprehensive assessment of all the different choices of structural measures that have been proposed. This is a task well beyond the scope of this preliminary study. Nor are we trying to reach a sweeping general

conclusion about the utility of amorphous structure based on any particular choice of structural measure. Our goal is simply to develop a number of operational approaches to quantifying utility, and, to this end, we shall select a single option for structural measure—the frequency of Voronoi polyhedra—as our test case. We stress that we make no claim for the superiority of the Voronoi method in this choice, simply that it is a familiar and widely used approach for describing amorphous structure.

For our purposes, the "structure of an amorphous material" shall be taken to mean the frequencies of some local classification of particle configurations, i.e., nearest neighbour coordination geometry. This is the definition of amorphous structure that is widely used in the literature. 1.2 There have been a number of studies that have considered structural measures that extend beyond nearest neighbourhoods. The inclusion of this intermediate order must generally improve the capacity to resolve distinctive structural features of disordered materials but at the cost of increasing the complexity of the enumeration of distinct structures. In this study, we have opted for the relative simplicity of the Voronoi resolution to develop the utility analysis and leave the analysis of these more expansive structural measures for future work.

"Useful" is probably an even more treacherous concept to define than "structure." To what uses do we put structural information? In this paper, we shall consider the following three: (i) Structure as information compression. The information required to determine the positions of all of the atoms in a crystal is typically small (i.e., the unit cell structure and lattice parameters) and independent of the size of the sample. This dramatic data compression provided by the structure allows for the structure of crystalline materials to be easily stored, recovered, and used. (ii) Structure as a causal explanation of a physical property. The notion of energetically favored local structures is a common starting point for rationalising liquid structure. Malins et al.9 used this energetic criterion as means of identifying coordination polyhedra of interest in resolving amorphous structure. If the stability of an amorphous material could be closely correlated with the presence of specific local structures, these structures could, in turn, provide an explanation of a range of material properties arising from configurational stability. (iii) Structure as a measure of proximity to an ordered phase. One of the most cited papers on amorphous structure is a short note by Frank¹⁰ in 1952 in which he suggested that local icosahedral coordination shells might stabilize a pure liquid metal sufficiently to allow it to be supercooled. As developed by Mackay, 11 Hoare and Pal, 12 and Kivelson et al. 13 the idea has evolved into a proposition that disorder may be underpinned by a form of geometrically frustrated order.

There is a fourth common usage of structure—Structure as the rules by which the whole is assembled from its parts. While this can be regarded as an example of data compression (i.e., the first point in our list), assembling a structure is a quite specific process and one of the more generic characteristics of a structure (as something that has been assembled). We shall not consider this fourth use in this particular study. By choosing to look at a short range order in the form of nearest neighbour coordination geometries, we have discarded, by default, the information about the correlations between local structures and, hence, how these local environments are assembled over medium range lengths. There have been studies that have sought to extend the structural characterisation to include the spatial arrangement of coordination polyhedra. The interesting

challenge to define a measure to assess this fourth aspect of utility—the capacity to reconstitute the whole from some reduced structural measure—is the one we leave for future work. In looking for a more compact description of extended structure, some workers have considered approximating the extended arrangement of local coordination polyhedra as a disordered (plastic) crystal lattice.^{15,16} Whether such approximants are even stable with respect to the non-periodic reality has been questioned.¹⁷

II. MODELS AND ALGORITHMS

Access to information about amorphous structure is largely via models. Historically, the initial models were analog: the bubble rafts of Bragg and Nye¹⁸ and Bernal's randomly close packed ball bearings.¹⁹ With the advent of computer simulations, these analog models were replaced by digital ones. Some important early examples of the application of Voronoi polyhedra to the analysis of simulated liquid structures are the papers by Rahman²⁰ and Tanemura *et al.*²¹

In this paper, we shall use two well studied model glass forming liquids, both based on binary atomic mixtures. One is a model of CuZr using a many body potential of the embedded atom type based on the work of Mendelev *et al.*²² The equilibrium crystal phase of the model CuZr²³ is the B2 structure (i.e., a body centred cubic structure with the two species occupying alternating sites similar to that found in CsCl). While the B2 crystal has been observed to grow,²⁴ the simulated CuZr has proven highly resistant to nucleation during extended simulations. The other model is a mixture of two Lennard-Jones particles introduced by Kob and Andersen (KA).²⁵ The interparticle potential has the following functional form:

$$\phi_{ab}(r) = 4\varepsilon_{ab} \left[\left(\frac{\sigma_{ab}}{r} \right)^{12} - \left(\frac{\sigma_{ab}}{r} \right)^{6} \right],$$
 (1)

with potential parameters $\sigma_{AA}=1.0;\,\sigma_{AB}=0.8$ and $\sigma_{BB}=0.88;$ and $\epsilon_{AA}=1.0,\,\epsilon_{AB}=1.5,$ and $\epsilon_{BB}=0.5.$ For the KA model, we shall use temperature units of ϵ_{AA}/k_B , energy units of ϵ_{AA} , and length units of σ_{AA} . The model has mainly been studied at the $A_{80}B_{20}$ composition (the same composition associated with optimal glass formation in NiP²6 on which the KA model was based). The equimolar mixture crystallizes readily in the same B2 crystal structure as found in the CuZr model.²7.²8 At $A_{80}B_{20}$, crystallization is much slower and is driven by crystallization of the face centred crystal of pure A.²8 The structures of the supercooled liquid in CuZr²9 and the KA mixture³0 have both been studied extensively.

The amorphous states studied in this paper were generated by continuous cooling of a liquid initially equilibrated above its melting point down to T=0 under the constraint of constant pressure. The resulting energy minimum can be characterised by a fictive temperature equal to the temperature at which, on cooling, a property such as the volume deviated from the equilibrium value as a consequence of structural arrest. In Fig. 1, we plot the dependence of the volume V for the CuZr and $A_{80}B_{20}$ alloys as a function of temperature during cooling and indicate the temperature at which the deviation from equilibration occurs in each case and, hence, the fictive temperature of the respective T=0 glasses.

The local structure of the T=0 amorphous states has been characterised using Voronoi polyhedra. We have used a standard 4 digit descriptor for the polyhedra (n_3, n_4, n_5, n_6) where n_i is the number of facets with i edges. Note that this Voronoi analysis is purely

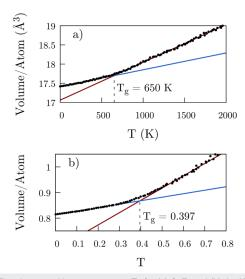


FIG. 1. The glass transition temperatures T_g for (a) CuZr and (b) the KA mixture at $A_{80}B_{20}$ for the cooling rates 10^{10} K/s and 1.3×10^{-5} , respectively, used to generate the T = 0 configurations whose structures are reported in this paper. T_g is defined as the temperature at which dV/dT undergoes an abrupt change. This T_g is the fictive temperature of the T = 0 configuration. The units in (b) are the Lennard-Jones reduced units.

topological and does not differentiate the two species in the local coordination shell. The Voronoi analysis suffers from a problem common to many forms of structural classification defined in terms of neighbour separations. The identification of a neighbour is all-or-nothing depending on some threshold distance—explicit or implicit—resulting in substantial fluctuations in the topological signature due to the fluctuations of separations close to this threshold. In the case of Voronoi analysis, large separations correspond to small faces, a problem that has been discussed previously. An example of this issue is the Voronoi structure of the FCC crystal at a non-zero temperature. The Voronoi polyhedron around

an atom in a perfect FCC lattice is (0, 12, 0, 0), but this polyhedron is not observed at finite T—instead the dominant polyhedron is (0, 6, 0, 8)—one characteristic of the BCC lattice—simply as a consequence of vibrational motion (i.e., no defects are required to see this structural broadening). An alternative approach has been introduced³² using Minkowski tensors that weigh neighbour contributions based on their separation from the central particle that promises to reduce these fluctuations. While we shall not explore these more sophisticated measures—in this paper, we seek to frame general questions about structure—readers are encouraged to view the statistics of any local structural description as a combination of real local variability and the noise imparted by the details of the chosen metric.

III. RESULTS

A. Structure as data compression: On quantifying diversity

The statistical structure of a glass, as we have defined it here, takes the form of the fraction pi of particles in the local polyhedra labeled i. In Fig. 2, we present these fractions for CuZr and the KA mixture with composition $A_{80}B_{20}$. Also presented, for comparison, is the analogous structure of the B2 crystal structure as formed from the quenched A₅₀B₅₀ KA mixture. This crystal is the equilibrium crystal phase for the model CuZr alloy as well. In both amorphous alloys, we find a broad distribution of local structures, with no one structure exceeding 7% in frequency. This flat distribution of Voronoi structures is a common place observation for amorphous alloys.^{1,2} In the absence of any outstanding structures, we suggest that the most striking feature of distributions like those shown in Fig. 2 is exactly their multiplicity. Indeed, the most straightforward and general structural differentiation between a crystal and a glass is not the presence of any specific structure but the variety of local structures in the latter as compared to the former. Quasicrystals, for example, lack periodicity but are still ordered by virtue of consisting of only a small number of local structures.³³

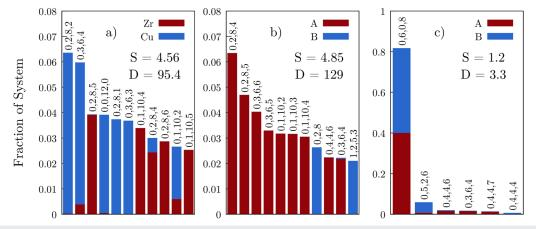


FIG. 2. Fraction of atoms in environments classified by various Voronoi polyhedra for (a) CuZr, (b) $A_{80}B_{20}$, and (c) the B2 crystal as crystallised from the equimolar $A_{50}B_{50}$ KA liquid. The colors red and blue represent the identity of the central atom as indicated. The data for CuZr were obtained from a single configuration of 19 652 atoms, while those for the $A_{80}B_{20}$ mixture were obtained using 32 configurations of a 32 000 atom system.

We can quantify the multiplicity of the distributions in Fig. 2 as follows: The Shannon information S^{34} associated with a particular classification (e.g., Voronoi and common neighbour) is given by

$$S = -\sum_{i} p_i \ln p_i.$$
 (2)

The diversity D of structures—i.e., the effective number of distinct structures present—is related to the information S through the relation

$$D = \exp(S). \tag{3}$$

This definition of diversity is used in studies of animal and plant populations.³⁵ The values of S and D are included on each graph in Fig. 2. For the perfect B2 crystal, there is a single local structure, so S = 0 and D = 1. The difference between this ideal and the values reported for the crystal as formed in Fig. 2(c) is that defects have been captured in the crystal as it was crystallized during the simulation. With values of D = 95 and 129, for amorphous CuZr and A₈₀B₂₀, respectively, it is clear that the Voronoi classification of the amorphous alloys leaves us with a very large diversity of local structures. To appreciate just how large these amorphous D's are, it is helpful to consider the range of diversity in crystals. In the A₅₀B₅₀ cubic crystal, we find D = 3.3 [Fig. 2(c)]. A survey of over 16 000 intermetallic crystal structures³⁶ reports that over 92% had 4 or less distinct coordination geometries (i.e., $D \le 4$). Note that the unit cells can be much larger than the number of distinct coordination sites as the same site might appear in different orientations. Based on this statistic, we might tentatively suggest that crystals correspond to a structure class characterised by a low (i.e., D < 10) structural diversity. An analogous observation was been enshrined by Pauling in his "rule of parsimony."37

The diversity, as defined here, is distantly related to the configurational entropy. Both quantities reflect our efforts to enumerate configurations in terms some sort of imposed resolution. Where diversity depends on a researcher's choice of structural measure, configurational entropy³⁸ depends on the researcher's definition of a reference configuration (e.g., local potential energy minima and distinct free energy minima). Both measures provide a useful insight as to how the multiplicity of configurations decreases with cooling. The diversity expresses that multiplicity explicitly in terms of the types of structure selected.

The diversity D is introduced here as a useful tool for quantifying structures that might be more usefully characterised by their multiplicity rather than by the frequencies of a few individual structures. Before proceeding to a specific application of D, we need to address the issue of sample size dependence. Let n be the number of individual local geometries that are summed over in calculating D. It is clear that if n is small enough so as to fail to properly sample the distribution of environments, then D will be decreased relative to its true value in the thermodynamic limit. To determine how big n must be to avoid the sample size effect in D, we have calculated D as a function of n for the $A_{80}B_{20}$ mixture. The results, plotted in Fig. 3, show that n must be greater than $\sim 10^4$ to provide an adequate sampling of the distribution of Voronoi polyhedra.

As an example of how we might employ the diversity D, let us consider how the diversity of structures changes as we increasingly restrict our consideration to those structures associated with some extreme of a property. We shall consider the degree of constraint experienced by particles as measured by $k_BT/(\Delta r^2)$ where

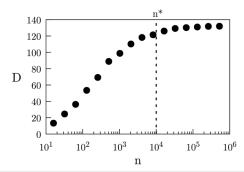


FIG. 3. The diversity D for the $A_{80}B_{20}$ mixture as a function of n, the number of individual local environments included in the average. The asymptotic value of D is reached for $n \sim n^* = 10^4$ as indicated by the vertical dashed line.

 $\langle \Delta r^2 \rangle$ is calculated by averaging over trajectories at a T well below the glass transition. We are generally interested in the structures corresponding to high constraint. To this end, we shall pick a threshold value $k_B T / (\Delta r^2)^*$ and then determine the histogram of structural frequencies for the subpopulation of particles for which $k_B T/\langle \Delta r^2 \rangle$ $> k_B T / (\Delta r^2)^*$. In Fig. 4, we plot the variation of D with the choice of threshold value $k_BT/\left\langle \Delta r^2\right\rangle^*$ for the two mixtures. The null hypothesis is that the constraint is independent of structure and so randomly distributed across all local structures. If this were so, then the change in the threshold would not change the diversity of structures at all, at least until the imposed constraint reduced the sample size n to a value below that of the threshold as determined above in Fig. 3. For each mixture, we have identified the value of $k_B T/\langle \Delta r^2 \rangle^*$ above which n decreases below the sampling threshold value of 10^4 and we disregarded these values of D since any real physical correlation between constraint and diversity will be conflated with the effect of the sampling error. Within the range of statistically significant data, we still find a substantial decrease in the diversity, with D decreasing from 96 to 80 in CuZr and from 129 to 40 in A₈₀B₂₀. This means that (a) the constraint does exert a significant degree of selectivity on structure and (b) that, within a sampling range, this decrease in diversity still leaves us with a substantial number of contributing structures.

One contributing factor to this reduction in diversity is that the constraint favors one species over the other. In Fig. 5, we plot the change composition of the sub-population as a function of $k_BT/\langle\Delta r^2\rangle^*$. We find that the larger particles are more strongly represented in the high constraint particles than the smaller ones. In the CuZr mixture, the fraction of Zr centred structures for which $0.65 \le k_BT/\langle\Delta r^2\rangle^*$ is 0.77 (as compared to 0.5 for the total system). In the $A_{80}B_{20}$ mixture, the fraction of the larger A particles for which $55 \le k_BT/\langle\Delta r^2\rangle^*$ is 0.98 (again, a significant increase over the total value of 0.8). The loss of diversity associated with the complete loss of small particles is given by the difference $D_{\text{total}} - D_{\text{large}}$ (where D_{large} is the diversity of the large particles measured across all values of constraint) which, as plotted in Fig. 4, is 19 and 40, for CuZr and $A_{80}B_{20}$, respectively. Assuming a linear interpolation based on the measured change in composition, we estimate the fraction of the maximum decrease in diversity (i.e., for the maximum values

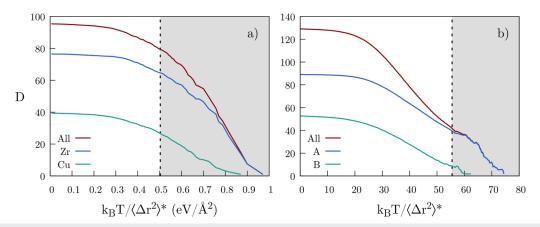


FIG. 4. Plot of the diversity D for (a) CuZr and (b) $A_{80}B_{20}$ glass as a function of $k_BT/(\Delta r^2)^*$, where $(\Delta r^2)^*$ is the upper bound on the mean squared displacement. For each glass-former, values of D are calculated for the individual chemical components as well as for the two components combined as indicated. The null hypothesis (see text) is also plotted. The shaded region in each plot indicates the values of $k_BT/(\Delta r^2)^*$ sufficiently restrictive that the sample size has dropped below n* (see Fig. 3), thus introducing non-negligible sample size effects.

of $k_BT/\langle\Delta r^2\rangle^*$ for which statistical significance is retained) that is due to the change in the composition: 26% and 51% for the CuZr and $A_{80}B_{20}$ mixtures, respectively. The remaining loss of diversity in each case is due to the explicit structural selectivity associated with the application of the threshold.

This observation—that structural diversity decreases when we focus on increasingly extreme values of some property—is a generic one in amorphous materials and is often cited as evidence that the favored structure must have "caused" the property extreme. As we shall discuss in Sec. III B, this extraction of causal connection from simple correlations is a non-trivial task.

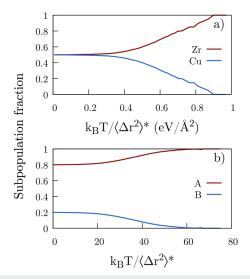


FIG. 5. Relative contribution of large (i.e., Zr or A) and small (i.e., Cu or B) atoms to the subpopulations depicted in Fig. 4 plotted against $(\Delta r^2)^*/k_BT$ for the (a) CuZr and (b) $A_{80}B_{20}$ mixtures.

B. Structure and the causal explanation of material properties

The statement that correlations do not imply causation is a basic tenet of statistics.³⁹ Physical sciences, by contrast, quite routinely see correlations, coupled with some physical insight, employed to establish explanations of material behavior. The question of how this apparent difference is bridged is the basis of a body of literature⁴⁰ that starts with the 1921 paper by Wright.⁴¹ In this section, we shall consider how well the expectation that structure can explain properties is met in the case of amorphous materials. Take the relationship between energy and stability. The global groundstate of most many body systems is crystalline. This observation suggests that certain local structures are lower in energy than others and so expected to more frequent (i.e., favored) on cooling. In general, we propose that the utility of a local structure classification in providing a causal explanation of a property of the material must depend on how well the geometrical classification rules correlate with the property in question.

In Fig. 6, the distribution of potential energy is plotted for the most frequent local structures of the two model liquids. The distribution clearly separates about the two atomic species. This is, in part, a consequence of the difference in the number of neighbours between large and small particles. In considering the utility of the structure to "explain" physical properties, we can again imagine a null hypothesis in which the structure has no bearing on the energy of an atom. In this case, the energy distributions for the different structure would be identical and, hence, the chosen structural classification was of zero utility in accounting for the distribution of local energies. The alternate limiting case is the one characterised by structure-based distributions which are narrow and distinct (i.e., with little overlap). The capability of structure to so effectively resolve some physical properties would provide strong support for the utility of that structural measure. Utility refers to the degree to which the knowledge of the specific local structure changes our ability to predict the associated property value. Utility of structure, therefore, can be measured

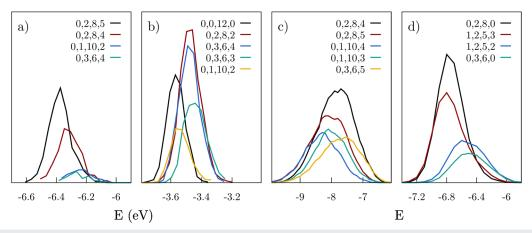


FIG. 6. The distribution of potential energy for a variety of local structures (as indicated) for the CuZr mixture, with (a) Zr-centred polyhedra and (b) Cu-centred polyhedra, and for the A₈₀B₂₀ mixture with (c) A-centred polyhedra and (d) the B-centred polyhedra.

by the overlap Q_{ij} of the distribution $p_i(x)$ and $p_j(x)$ of some property x for two sub-populations characterised by structures i and j. We define the overlap Q_{ij} as

$$Q_{ij} = \frac{\int dx p_i(x) p_j(x)}{\sqrt{\int dx p_i^2(x) \int dx p_j^2(x)}}.$$
 (4)

By the Cauchy-Schwarz inequality, one has

$$0 \le Q_{ij} \le 1. \tag{5}$$

If P_i is the relative frequency of structure i, then we can define the weighted average overlap Q by

$$Q = \frac{\sum_{i \neq i} P_i P_j Q_{ij}}{\sum_{i \neq i} P_i P_j},$$
 (6)

where $0 \le Q \le 1$. This inequality follows from the fact that Eq. (6) is a so-called convex combination of numbers between zero and unity [Eq. (5)]. The utility U_x of a given choice of structural characterization in terms of its capacity to differentiate the property X can then be defined as

$$U_x = 1 - Q, \tag{7}$$

reflecting the fact that perfect overlap (i.e., Q=1) would correspond to all $Q_{ij}=1$, i.e., identical distributions $p_i(x)$, which would correspond to a useless structural resolution, while zero overlap would represent an optimal utility with $U_x=1$. In the case of the energy, we have calculated values of U_E for the two atomic species separately, i.e., the Q_{ij} 's of Eq. (3) are only taken between Voronoi structures centred around a given type of atom. (We again remind the reader that our choice of Voronoi polyhedra to define "structure" does not express any presumption about its suitability for this purpose. Our purpose is to devise a test as to whether this choice, or any other, can "explain" the variation in stability.) The value of U_E presented in Table I is the average value for the two species. For the utility U_C associated with the degree of particle localization, we have

considered distributions of the variable $(\Delta r^2)/k_BT$. We find the utility of the Voronoi polyhedra to account for the distribution of local energy is 0.21 and 0.15 for the CuZr and $A_{80}B_{20}$ alloys, respectively. Similar values are obtained for U_C . These results for U_E reflect the considerable overlap of distributions that we see in Fig. 6. The Voronoi classification is clearly insufficient, on its own, to explain the range of local energies in these amorphous materials. The utility U_E of the Voronoi analysis is found to systematically decrease as the concentration of the KA mixture approaches the equimolar value. This is probably a generic result arising from the increasing number of distinct polyhedra found as the equimolar concentration is approached. This trend is not observed for U_C .

Inspection of the energy distributions in Fig. 6 makes it clear that if we were to look at a subset of particles with sufficiently low energy, we would find them dominated by a small number of specific structures. In Fig. 7, we plot the change in the fraction of the smaller B particle structures in the $A_{80}B_{20}$ mixture when considering different sub-populations defined by an energy threshold value E^{\star} . We find that the fraction of some structures—(0, 2, 8, 0) and (1, 2, 5, 3)—increase as we focus on the lowest energies, while others—(0, 6, 3, 0), (1, 5, 2, 2), and (1, 3, 3, 3)—are selected against and decrease. This observation is consistent with the notion of favored local structures. The (0, 2, 8, 0) polyhedra, previously identified as

TABLE I. Values of the utility U_E and U_C , the common structure fraction f_X (defined in Sec. III C below), and the diversity D for CuZr and three concentrations of the KA mixture.

	CuZr	$A_{50}B_{50}^{\ a}$	A ₆₆ B ₃₃	A ₈₀ B ₂₀
$\overline{\mathrm{U_E}}$	0.21	0.08	0.13	0.15
U_{C}	0.10	0.06	0.16	0.10
f_x	0.17	0.55	0.07	0.03
D	95	426	253	126

^aThe data for the equimolar KA mixture were obtained from an instantaneous quench rather than a constant finite cooling rate to avoid crystallization.

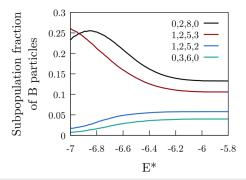


FIG. 7. Plots of the fraction of B-centred structures in $A_{80}B_{20}$ as a function of the associated subpopulation of particles sampled where the subpopulation is defined by those particles with potential energy below an energy threshold E^* .

a favored structure in the KA mixture, 42,43 is the bicapped square anti-prism, the basis of the metastable Al_2Cu crystal structure. The structural selection evident in Fig. 7 is directly related to the decrease in the diversity D that we discussed in Sec. III A. This type of structural selection represents, generally, a common form of evidence presented in the literature to support the proposition that the properties of an amorphous material are governed by the stability of a small set of structures. A number of papers $^{42-44}$ have reported that the (0,2,8,0) structure in $A_{80}B_{20}$ is associated with a relaxation time that is a factor of 3-6 times slower than the average relaxation time of the liquid. An analogous observation has been reported for the (0,0,12,0) structure around Cu in the CuZr mixture by Cheng, Sheng, and Ma. 45

Are these types of correlations sufficient to claim a causal link between the favored structures and the physical effect? In Fig. 8, we sketch three different scenarios regarding structure-property relations. The ideal of a perfect causal resolution [Fig. 8(a)] involves a one-to-one map of each structure to a specific range of property values. This scenario is sufficient to establish that the measured

structural property is the cause of the observed property. The opposite of this ideal is that the chosen structural resolution has no correlation with the property (i.e., the null hypothesis), as sketched in Fig. 8(b). A third possibility, one that better describes correlations of the type actually observed (i.e., in Fig. 7 and Refs. 40-43), is the partial resolution depicted in Fig. 8(c). Here an extreme of property values (e.g., lowest mobility and lowest energy) is associated with only one (or a small number) of the structures, while the structures themselves might contribute to a range of property values. This partial resolution as sketched in Fig. 8(c) and as demonstrated in Fig. 7 will tend to have low utility (as defined here), despite exhibiting strong structural selectivity at the extreme of the property distribution, due to the significant global overlap of the distribution of property values (as shown in Fig. 6). So what can we conclude from the observation of a scenario like Fig. 8(c)? We suggest the following: The structures selected for by the property extreme are a component of the structures responsible for the distribution of the property value but they are not a complete description of the structures responsible. In the case of the A₈₀B₂₀ mixture, for example, the (0, 2, 8, 0) B environment does indeed contribute to stability—both mechanical and kinetic—but only when some other, unmeasured and, presumably, nonlocal, structural conditions apply. The utility we have defined can, in this context, be regarded as a rough measure of the degree to which a given structural classification (like the strictly local one provided by the Voronoi analysis) discards important information.

C. Structure and the proximity of a crystalline phase

The most common use proposed for amorphous structures has been to rationalise the absence of crystallization. Exactly how this rationalisation is to be achieved is not clear. (A good example of what is required to establish a connection between structure and crystallization is provided by Taffs and Royall. (46) To examine the structure of a glass and try to infer what aspect of the structure might have contributed to the non-observation of ordering is flawed as a logical proposition, akin to trying to explain in cards why one did not get

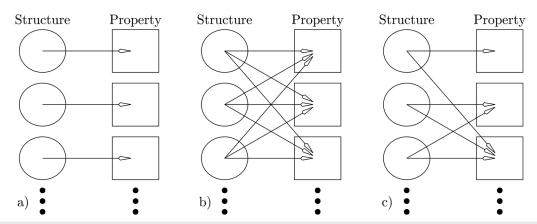


FIG. 8. Diagrammatic representations of possible patterns of causal connection between structure and property. (a) Perfect causal resolution (i.e., $U_X = 1$) where each structure gives rise to a distinct range of property values. (b) The null hypothesis (i.e., $U_X = 0$) in which each structure is associated with a broad range of property values. (c) The partial resolution (0 < $U_X < 1$) in which extremes of property values are associated with a single structure but that structure itself contributes to a range of property values.

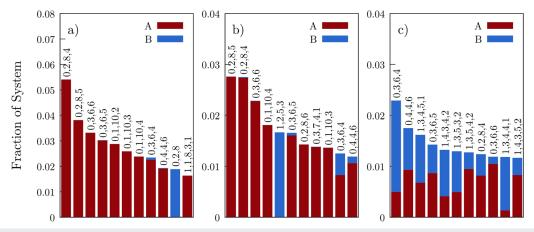


FIG. 9. Comparison of the distribution of the different species, A and B, among local structures for three different compositions of the KA model: (a) $A_{80}B_{20}$, (b) $A_{66}B_{33}$, and (c) $A_{50}B_{50}$.

dealt four Kings by examining the distribution of cards that one did receive. The frequency of crystal-like fluctuations would provide a clear basis for explaining the observed crystallization rate. Obtaining statistics of the crystal-like structural fluctuations, however, is problematic because of (a) the rare occurrence of these structures in liquids and (b) the large fluctuations we would expect around such high symmetry structures in finite size clusters. These difficulties are compounded by the possible presence of metastable crystalline alternatives (i.e., polymorphs).

Given the difficulties in a direct examination of the statistics of the explicit crystal-like structure in a liquid, it is useful to cast around for more general crystal-related features. In the case of a binary alloy crystallization into an AB crystal, one aspect of the crystal structure that is insensitive to structural details is that in most AB crystal structures, the A and B species occupy identical structural sites. It follows that the degree to which local structures are inhabited by both atomic species in a liquid known to crystallize to an AB structure could be regarded as a measure of susceptibility to nucleate. Note that this condition does not require us to choose any specific structures; the selection is left up to the liquid. In Fig. 9, we present distributions of the most frequent structures in the KA mixture at three different compositions. As we approach the equimolar concentration, we see the two species A and B, increasingly sharing common local structures. Indeed, the equimolar AB liquid freezes into an AB crystal and does so far more rapidly than at the other two concentrations.²⁸

To measure this degree of shared structures, we shall define a quantity f_x as the average weighted fraction of mutual participation in common structure by the two chemical species in a binary alloy as follows:

$$f_x = \frac{4}{N} \sum_i \frac{n_i^A n_i^B}{n_i^A + n_i^B},$$
 (8)

where n_i^A = the number of A particles with structure i and N is the total number of particles. If the chemical species separate completely into distinct structures, $f_x = 0$, while, if the two species are equally represented in each structure, $f_x = 1$ (for an equimolar mixture). Values of f_x for the CuZr and KA mixtures are presented in

Table I. We find that the $A_{50}B_{50}$ KA mixture has a value of $f_x=0.55$, while the large particle rich mixtures have f_x 's < 0.1. The difference in f_x correlates well with the difference in crystallization kinetics, rapid in the case of the $A_{50}B_{50}$ mixture and slow in the $A_{80}B_{20}$ case. The trend toward shared structures for the two species is prevalent in the $A_{50}B_{50}$ mixture well before any sign of crystallinity, a nontrivial result. To conclude, we reiterate that (a) f_x does not require that we make any selection of specific target structures, and (b) we have established a correlation between slow crystallization and the absence of a crystal-like structure rather than to the presence of some non-crystalline structure.

IV. DISCUSSION

To assess the utility of a particular structure classification of an amorphous material requires that we entertain the possibility of the null hypothesis, i.e., that our measure of structure is not useful. If this hypothesis seems to ignore the history of successes of structure-property correlations in science, we stress that these successes generally refer to the use of the total structure as obtained from crystalline materials. In this paper, we do not challenge this position but emphasize that, in amorphous materials, the total structure is typically inaccessible and, even when available as in colloid microscopy or simulations, is simply too complex to be of intelligible use. It is the incomplete character of structural description in amorphous materials that raises the question of utility. This point is important. There is a growing body of evidence for the existence of heterogeneous dynamical and material properties of an amorphous structure. 47 Such observations provide clear evidence of *some* sort of structural control without providing any clear indication of which (if any) choice of local structural classification might successfully capture this structural control and the associated structure-property correlation.

The essential character of amorphous structure—the large multiplicity of local arrangements—has been presented here as an explicit structural measure in the form of the diversity D. Evaluating D for glass forming alloys, we find D > 100, in clear contrast to crystalline states which are roughly limited to D < 10. The

quantity D provides an explicit measure of the significance of any particular local structure. The observed values of D raise a number of questions. What manner of materials occupies the intermediate structural diversities, i.e., 10 < D < 100? Should a large diversity be regarded as a fundamental feature of a material or just the signature of a poor choice of structural classification? The latter question can be answered, in part, by testing a range of structural measures so that if D remains relatively constant, then one can assume that the value of D does indeed reflect some intrinsic feature of the structure. How does the diversity D change as we consider the subpopulations characterised by some restricted set of property values? In this paper, we have considered this question in the context of constraint and found a substantial reduction in diversity as we consider only structures with increasing degree of particle localization. Our analysis demonstrated that this loss of diversity could be quantitatively attributed to both species selectivity and structural selectivity. The structural selectivity takes the form of particular Voronoi polyhedra dominating the structure of the most constrained subpopulation—a result qualitatively similar to previous reports of structural significance. Using our utility index, we can qualify this observation by noting that the structural measure can have a low utility even while exhibiting this high selectivity for the extreme of a property. This is a signature of an incomplete structural descriptor. What this means is, for example, while the structure (0, 2, 8, 0) corresponds to a significant fraction of B particles in the KA mixture with low energy and low mobility, the identification of a given particle as being (0, 2, 8, 0) tells us little about its stability relative to particles with other structures. Expanding the structural measure is a nontrivial task. Machine learning⁴⁸ has been proposed as a strategy for addressing this incompleteness. In this approach, the weighting of different types of structural data is adjusted to maximise coincidence with some selected properties, e.g., local dynamics. An unresolved issue with such combinatoric approaches is to identify exactly what use (in the sense we discuss in Sec. I) the resulting structure serves.

Based on the analysis presented here, we conclude that the Voronoi analysis is of limited utility in the description of the two alloys selected for this study. We emphasize that this conclusion refers specifically to our choice of Voronoi polyhedra and our glass forming liquids. That said, we would expect that, in liquids with a large diversity, no local measure of topology or geometry is likely to fare much better. In such situations, where do we go with structural analysis? A useful approach is to consider exactly what are the basic consequences of structure. Previously, 49 it has been argued that constraint (i.e., particle localization), rather than the structures responsible for the localization, is sufficient to account for the rigidity of a material, ordered or amorphous. While an amorphous material may have a high diversity of local topologies, the variety of constraints experienced by particles might be much less diverse. Structural measures based on incomplete coordination shells^{50,51} are one choice of local structure aimed to connect constraint and structure.

V. CONCLUSION

In conclusion, we have presented three new measures of structure in amorphous materials that do not rely on intuition or prior assumption regarding the significance of special local arrangements. In treating all aspects of an amorphous structure equally, dependent only on the frequency with which they occur, we have sought to

demonstrate how a new class of questions can be put to materials with the goal of moving beyond the demonstration of correlation between structure and property in amorphous materials and establishing those aspects of amorphous structure that provide quantifiable benefit in rationalising the underlying causes of observed material behavior.

ACKNOWLEDGMENTS

L.H.D. and Y.J.W. are supported by the NSFC (Grant Nos. 11672299, 11522221, and 11790292), the National Key Research and Development Program of China (Grant Nos. 2017YFB0702003 and 2017YFB0701502), the Strategic Priority Research Program (Grant No. XDB22040303), the Key Research Program of Frontier Sciences (Grant No. QYZDJSSW-JSC011), and the Youth Innovation Promotion Association of CAS. J.C.D. thanks the VILLUM Foundation's Matter project (Grant No. 16515) for support. I.D. and P.H. acknowledge the support of the University of Sydney and Chemistry High Performance Computing Facilities.

REFERENCES

- ¹ Y. Q. Cheng and E. Ma, "Atomic-level structure and structure-property relationship in metallic glasses," Prog. Mater. Sci. **56**, 379 (2011).
- ²C. P. Royal and S. R. Williams, "The role of local structure in dynamical arrest," Phys. Rep. **560**, 1 (2015).
- ³J. D. Honeycutt and H. C. Andersen, "Molecular dynamics study of melting and freezing of small Lennard-Jones clusters," J. Phys. Chem. **91**, 4950 (1987).
- ⁴J. Ding, Y.-Q. Cheng, and E. Ma, "Full icosahedra dominate local order in Cu₆₄Zr₃₄ metallic glass and supercooled liquid," Acta Mater. **69**, 343 (2014).
- ⁵J. P. K. Doye and D. J. Wales, "Structural consequences of the range of the interatomic potential—A menagerie of clusters," J. Chem. Soc. Faraday Trans. **93**, 4233 (1997)
- ⁶J. P. Rino, I. Ebbsjö, R. K. Kalia, A. Nakano, and P. Vashishta, "Structure of rings in vitreous SiO₂," Phys. Rev. B **47**, 3053 (1993).
- ⁷R. Milkus and A. Zaccone, "Local inversion-symmetry breaking controls the boson peak in glasses and crystals," Phys. Rev. B **93**, 094204 (2016).
- ⁸J. Hwang, Z. H. Melgarejo, Y. E. Kalay, I. Kalay, M. J. Kramer, D. S. Stone, and P. M. Voyles, "Nanoscale structure and structural relaxation in Zr₅₀Cu₄₅Al₅ bulk metallic glass," Phys. Rev. Lett. **108**, 195505 (2012); Y. Sun *et al.*, "'Crystal genes' in metallic liquids and glasses," Sci. Rep. **6**, 23734 (2016).
- ⁹ A. Malins, S. R. Williams, J. Eggers, and C. P. Royall, "Identification of structure in condensed matter with the topological cluster classification," J. Chem. Phys. **139**, 234506 (2013).
- ¹⁰F. C. Frank, "Supercooling of liquids," Proc. R. Soc. London, Ser. A 215, 43 (1952).
- ¹¹ A. L. Mackay, "A dense non-crystallographic packing of equal spheres," Acta Crystall. 15, 916 (1962).
- ¹² M. R. Hoare and P. Pal, "Physical cluster mechanics: Statistical thermodynamics and nucleation theory for monatomic systems," Adv. Phys. 24, 645 (1975).
- ¹³D. Kivelson, S. A. Kivelson, X. Zhao, Z. Nussinov, and G. Tajus, "A thermodynamic theory of supercooled liquids," Physica A 219, 27 (1995).
- ¹⁴Y. Q. Cheng, E. Ma, and H. W. Sheng, "Atomic level structure in multicomponent bulk metallic glass," Phys. Rev. Lett. **102**, 245501 (2009).
- ¹⁵D. B. Miracle, "A structural model for metallic glasses," Nat. Mater. 3, 697 (2004)
- ¹⁶A. Takeuchi, H. Yokoyama, H. Kato, K. Yubuta, and A. Inoue, "Formation of Zr_{66.7}Al_{1.1.1}Ni_{22.2} non-crystalline alloys demonstrated by molecular dynamics simulations based on distorted plastic crystal model," Intermetallics **16**, 819 (2008)
- ¹⁷A. N. Alcaraz, R. S. Duhau, J. R. Fernández, P. Harrowell, and D. B. Miracle, "Dense amorphous packing of binary hard sphere mixtures with chemical order:

- The stability of a solute ordered approximant," J. Non-Cryst. Solids 354, 3171
- ¹⁸L. Bragg and J. F. Nye, "A dynamical model of a crystal structure," Proc. R. Soc. London, Ser. A 190, 474 (1947).
- ¹⁹J. D. Bernal and J. Mason, "Packing of spheres: Co-ordination of randomly packed spheres," Nature 188, 910 (1960).

 ²⁰ A. Rahman, "Liquid structure and self-diffusion," J. Chem. Phys. 45, 2585
- (1966).
- ²¹ M. Tanemura, Y. Hiwatari, H. Matsuda, T. Ogawa, N. Ogita, and A. Ueda, "Geometrical analysis of crystallization of the soft-core model," Prog. Theor. Phys. 58,
- ²²M. I. Mendelev, M. J. Kramer, R. T. Ott, D. J. Sordelet, D. Yagodin, and P. Popel, "Development of suitable interatomic potentials for simulation of liquid and amorphous Cu-Zr alloys," Philos. Mag. 89, 967 (2009).
- ²³C. Tang and P. Harrowell, "Predicting the solid state phase diagram for glassforming alloys of copper and zirconium," J. Phys.: Condens. Matter 24, 245102 (2012).
- ²⁴C. Tang and P. Harrowell, "Anomalously slow crystal growth of the glassforming alloy CuZr," Nat. Mater. 12, 507 (2013).
- ²⁵W. Kob and H. C. Andersen, "Testing mode-coupling theory for a supercooled binary Lennard-Jones mixture I: The van Hove correlation function," Phys. Rev. E 51, 4626 (1995).
- $^{\mathbf{26}}$ T. A. Weber and F. H. Stillinger, "Local order and structural transitions in amorphous metal-metalloid alloys," Phys. Rev. B 31, 1954 (1985).
- ²⁷J. R. Fernández and P. Harrowell, "Crystal phases of a glass-forming Lennard-Jones mixture," Phys. Rev. E 67, 011403 (2003).
- ²⁸U. R. Pedersen, T. B. Schrøder, and J. C. Dyre, "Phase diagram of Kob-Andersen-type binary Lennard-Jones mixtures," Phys. Rev. Lett. 120, 165501
- ²⁹ M. I. Mendelev, M. J. Kramer, R. T. Ott, D. J. Sordelet, M. F. Besser, A. Kreyssig, A. I. Goldman, V. Wessels, K. K. Sahu, K. F. Kelton, R. W. Hyers, S. Canepari, and J. R. Rogers, "Experimental and computer simulation determination of the structural changes occurring through the liquid-glass transition in Cu-Zr alloys," Philos. Mag. 90, 3795 (2010).
- $^{\bf 30}{
 m D.}$ Coslovich, "Locally preferred structures and many-body static correlations in viscous liquids," Phys. Rev. E 83, 051505 (2011).
- ³¹B. O'Malley and I. Snook, "Structure of hard-sphere fluid and precursor structures to crystallization," J. Chem. Phys. 123, 054511 (2005).
- ³²S. C. Kapfer, W. Mickel, K. Mecke, and G. E. Schröder-Turk, "Jammed spheres: Minkowski tensors reveal onset of local crystallinity," Phys. Rev. E 85, 030301
- 33 M. Senechal, Quasicrystals and Geometry (Cambridge University Press, Cambridge, 1996).

- 34C. E. Shannon and W. Weaver, A Mathematical Theory of Communication (University of Illinois Press, Urbana, 1998).
- $^{\bf 35}{\rm M.\,O.\,Hill,}$ "Diversity and evenness: A unifying notation and its consequences," Ecology 54, 427 (1973).
- ³⁶J. L. C. Daams and P. Villars, "Atomic environment classification of the tetragonal 'intermetallic' structure types," J. Alloys Comput. 252, 110 (1997).
- ${}^{\bf 37}{\rm L}.$ Pauling, "The principles determining the structure of complex ionic crystals," J. Am. Chem. Soc. 51, 1010 (1929).
- $^{\bf 38}{\rm L}.$ Berthier and D. Coslovich, "Novel approach to numerical measurements of the configurational entropy in supercooled liquids," Proc. Natl. Acad. Sci. U. S. A. 111, 11668 (2014).
- ³⁹R. Fisher, Statistical Methods, Experimental Design, and Scientific Inference (Oxford University Press, Oxford, 1990).
- ⁴⁰J. Pearl, Causality: Models, Reasoning, and Inference (Cambridge University Press, Cambridge, 2000).
- ⁴¹S. Wright, "Correlation and causation," J. Agric. Res. 20, 557 (1921).
- ⁴²D. Coslovich and G. Pastore, "Understanding fragility in supercooled Lennard-Jones mixtures. I. Locally preferred structures," J. Chem. Phys. 127, 124504 (2007).
- ⁴³ A. Malins, J. Eggers, C. P. Royall, S. R. Williams, and H. Tanaka, "Identification of structure in condensed matter with the topological cluster classification," J. Chem. Phys. 138, 12A535 (2013).
- ⁴⁴A. Malins, J. Eggers, H. Tanaka, and C. P. Royall, "Lifetimes and lengthscales of structural motifs in a model glassformer," Faraday Disc. 167, 405
- ⁴⁵Y. Q. Cheng, H. W. Sheng, and E. Ma, "Relationship between structure, dynamics, and mechanical properties in metallic glass-forming alloys," Phys. Rev. B 78, 014207 (2008).
- ⁴⁶J. Taffs and C. P. Royall, "The role of fivefold symmetry in suppressing crystallization," Nat. Commun. 7, 13225 (2016).
- ⁴⁷Dynamical Heterogeneities in Glasses, Colloids and Granular Media, edited by L. Berthier, G. Biroli, J. P. Bouchaud, L. Cipellettei, and W. van Saarloos (Oxford University Press, New York, 2011).
- $^{\mathbf{48}}\text{E. D.}$ Cubuk et~al., "Structure-property relationships from universal signatures of plasticity in disordered solids," Science 358, 1033 (2017).
- ⁴⁹S. Saw and P. Harrowell, "Rigidity in condensed matter and its origin in configurational constraint," Phys. Rev. Lett. 116, 137801 (2016).
- ⁵⁰S. P. Pan, S. D. Feng, L. M. Wang, J. W. Qiao, X. F. Niu, B. S. Dong, W. M. Wang, and J. Y. Qin, "Structural disorder in metallic glass-forming liquids," Sci. Rep. 6, 27708 (2016).
- $^{\bf 51}{\rm H.}$ Tong and H. Tanaka, "Revealing hidden structural order controlling both fast and slow glassy dynamics in supercooled liquids," Phys. Rev. X 8, 011041